D A B D

S-6020	4 - 5
S-6021	6 - 7
S-6022	8 - 9
S-6023	10 - 11
WS-138	12 - 13
WS-139	14 - 15
WS-160	16 - 17
WS-161	18 - 19
WS-108	20 - 21
WS-119	22 - 23
WS-502	24
WS-503	25
WS-329	26
WS-308	27
L-302	28
L-303	29

MASSAGE DEVICES 30 - 31



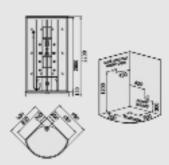


S-6020



The images of the products are only indicated and there might be difference compared to the real ones.

93 x 93 x 220 cm



Remote	control	•

- Touch control panel
- ·
 - Steam sauna
- Hydraulic massage
- Roof central shower
 Hand-shower on rail
- Water massage selection
 - alei massage selection
 - Telephone answering •
 - Fm radio/cd function
 - Ozone sterilization
 - Light unit •
 - Whirlpool massage
 - Back massage •
 - Foot massage •
- HP pump of whirlpool massage
 - Hubble-bubble massage
 - Type of doors sliding

Type of glass tempered

- Thickness of glass in mm
 - Non-slip base
- Thickness of acrylic in mm 3
 - Type of wood
- Handy shelves / Attached seat

Net weight in kgs

Delivery weight in kgs

Delivery bulk in m³ 1,03

Jets of whirlpool massage

Jets of back massage 8 pieces

Jets of foot massage 1 piece

Air pressure in Mpa 0,2

Voltage AC in V 220

Frequency in Hz 50

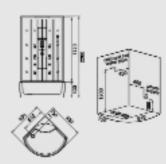
Power in W 3.000

S-6021



The images of the products are only indicated and there might be difference compared to the real ones.

93 x 93 x 220 cm



_				
Ren	note	cor	ntrol	•

- Touch control panel
- - Steam sauna
- Hydraulic massage
- Roof central shower
- Hand-shower on rail

 Water massage selection
 - alei massage selection
 - Telephone answering •
 - Fm radio/cd function
 - Ozone sterilization
 - Light unit
 - Whirlpool massage
 - Back massage
 - Foot massage •
- HP pump of whirlpool massage
 - Hubble-bubble massage
 - Type of doors sliding

Type of glass tempered

- Thickness of glass in mm
 - Non-slip base
- Thickness of acrylic in mm 3
 - Type of wood
- Handy shelves / Attached seat •

Net weight in kgs

Delivery weight in kgs

Delivery bulk in m³ 1,27

Jets of whirlpool massage

Jets of back massage 8 pieces

Jets of foot massage 1 piece

Air pressure in Mpa 0,2

Voltage AC in V 220

Frequency in Hz 50

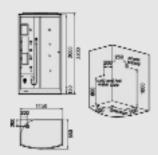
Power in W 3.000

S-6022



The images of the products are only indicated and there might be difference compared to the real ones.

85 x 115 x 220 cm



Remote	contro	

- Touch control panel
- ·
 - Steam sauna
- Hydraulic massage
- Roof central shower
- Hand-shower on rail
- Water massage selection
 - Telephone answering •
 - Fm radio/cd function
 - Ozone sterilization
 - Light unit •
 - Whirlpool massage
 - Back massage
 - Foot massage •
- HP pump of whirlpool massage
 - Hubble-bubble massage
 - Type of doors sliding

Type of glass tempered

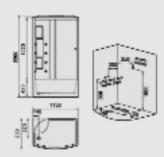
- Thickness of glass in mm
 - Non-slip base
- Thickness of acrylic in mm 3
 - Type of wood
- Handy shelves / Attached seat
 - Net weight in kgs 128
 - Delivery weight in kgs 142
 - Delivery bulk in m³ 1,13
 - Jets of whirlpool massage
 - Jets of back massage 8 pieces
 - Jets of foot massage 1 piece
 - Air pressure in Mpa 0,2
 - Voltage AC in V 220
 - Frequency in Hz 50
 - Power in W 3.000
- Diameter of PVC pipes in inch 2,5

■ S-6023



The images of the products are only indicated and there might be difference compared to the real ones.

85 x 115 x 220 cm



Remote	control	

- Touch control panel
- Steam sauna
- Hydraulic massage
- Roof central shower
- Hand-shower on rail
- Water massage selection
 - Telephone answering
 - Fm radio/cd function
 - Ozone sterilization
 - Light unit
 - Whirlpool massage
 - Back massage
 - Foot massage •
- HP pump of whirlpool massage
 - Hubble-bubble massage
 - Type of doors sliding

Type of glass tempered

- Thickness of glass in mm
 - Non-slip base
- Thickness of acrylic in mm 3
 - Type of wood
- Handy shelves / Attached seat

Net weight in kgs

Delivery weight in kgs

Delivery bulk in m³ 1,34

Jets of whirlpool massage

Jets of back massage 8 pieces

Jets of foot massage 1 piece

Air pressure in Mpa 0,2

Voltage AC in V 220

Frequency in Hz 50

Power in W 3.000

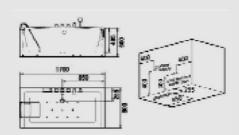
Diameter of PVC pipes in inch 2,5

11

■ WS-138



80 x 170 x 60 cm



The second			10
Remo	cont	ro	100

- Touch control panel
- recent control parier
 - Steam sauna
- Hydraulic massage
- Roof central shower Hand-shower on rail
- Water massage selection

 - Telephone answering
 - Fm radio/cd function -
 - Ozone sterilization
 - Light unit .
 - Whirlpool massage
 - Back massage -
 - Foot massage
- HP pump of whirlpool massage
 - Type of doors -

-	6 1	40
IVD6	of alass	tempered

Thickness of glass in mm 10

Non-slip base

Thickness of acrylic in mm

Type of wood -

Handy shelves / Attached seat -

Net weight in kgs 71

Delivery weight in kgs 97

Delivery bulk in m³ 1,34

Jets of whirlpool massage 8 pieces

Jets of back massage -

Jets of foot massage -

Air pressure in Mpa 0,2

Voltage AC in V 220

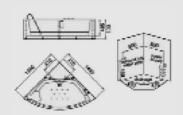
Frequency in Hz 50

Power in W 3.000

■ WS-139



149 x 149 x 60 cm



Ken	note	cor	ntro.	100

Touch control panel

Steam sauna

Hydraulic massage -

Roof central shower

Hand-shower on rail

Water massage selection

•

Telephone answering

Fm radio/cd function -

Ozone sterilization

Light unit

Whirlpool massage

Back massage -

Foot massage

HP pump of whirlpool massage

Type of doors -

Type of glass tempered

Thickness of glass in mm 10

Non-slip base

Thickness of acrylic in mm

Type of wood -

Handy shelves / Attached seat -

Net weight in kgs 78

Delivery weight in kgs 115

Delivery bulk in m³ 2,12

Jets of whirlpool massage 8 pieces

Jets of back massage -

Jets of foot massage -

Air pressure in Mpa 0,2

Voltage AC in V 220

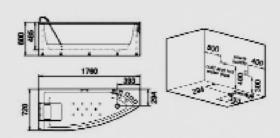
Frequency in Hz 50

Power in W 3.000

■ WS-160



72 x 176 x 60 cm



	con	

- Touch control panel
- Steam sauna
- Hydraulic massage
- Roof central shower
- Hand-shower on rail
- Water massage selection
 - Telephone answering
 - letebriorie ariswering
 - Fm radio/cd function -
 - Ozone sterilization
 - Light unit •
 - Whirlpool massage
 - Back massage -
 - Foot massage
- HP pump of whirlpool massage
 - Type of doors

	THE TOTAL STREET	
Tumo	of alass	tempered
INDO	/I Uluss	IOIIIDOI OC

Thickness of glass in mm 10

Non-slip base

Thickness of acrylic in mm

Type of wood

Handy shelves / Attached seat

Net weight in kgs 67

Delivery weight in kgs 94

Delivery bulk in m³ 1,27

Jets of whirlpool massage 8 pieces

Jets of back massage -

Jets of foot massage -

Air pressure in Mpa 0,2

Voltage AC in V 220

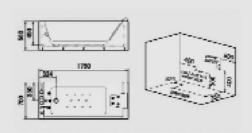
Frequency in Hz 50

Power in W 3.000

WS-161



70 x 175 x 56 cm



- Remote control
- Touch control panel
 - Steam sauna
- Hydraulic massage
- Roof central shower
- Hand-shower on rail
- Water massage selection
 - Telephone answering -
 - Fm radio/cd function -
 - Ozone sterilization
 - Light unit
 - Whirlpool massage
 - Back massage
 - Foot massage -
- HP pump of whirlpool massage 1 pump
 - Type of doors -

Type of glass tempered

Thickness of glass in mm 10

Non-slip base

Thickness of acrylic in mm 4

Type of wood

Handy shelves / Attached seat

Net weight in kgs 97

Delivery weight in kgs 123

Delivery bulk in m³ 1,18

Jets of whirlpool massage 8 pieces

Jets of back massage 4 pieces

Jets of foot massage -

Air pressure in Mpa 0,2

Voltage AC in V 220

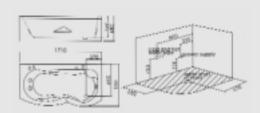
Frequency in Hz 50

Power in W 3.000

■ WS-108



85 x 171 x 68 cm



Remo	to.	con	tro	_

- Touch control panel
- - Steam sauna
- Hydraulic massage
- Water massage selection
- Control of air/water flow
- Hand-shower & mixer tap
- Luxurious drainage valve
- Comfortable head support
 - Stainless steel skeleton
 - Telephone answering
 - Fm radio/cd function
 - Ozone sterilization
 - Light unit
 - Whirlpool massage
 - Back massage
 - Foot massage

HP pump of whirlpool massage 1 pump

Hubble-bubble massage

Type of glass

Thickness of glass in mm

Thickness of acrylic in mm 5

> Net weight in kgs 55

Delivery weight in kgs 75

Delivery bulk in m³ 1,36

Min/max bulk of water in It 200 - 310

Jets of whirlpool massage 6 pieces

Jets of back massage

Jets of foot massage

Air pressure in Mpa 0,2

> Voltage AC in V 200 - 240

Frequency in Hz

Power in W 650 - 750

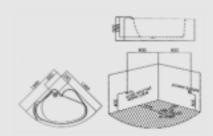
Diameter of PVC pipes in inch 1/2 - 1 - 1,5

■ WS-119



The images of the products are only indicated and there might be difference compared to the real ones.

138 x 138 x 65 cm



te contro	

- Touch control panel
- - Steam sauna
- Hydraulic massage -
- Water massage selection
- Control of air/water flow
- Hand-shower & mixer tap
- Luxurious drainage valve •
- Comfortable head support
 - Stainless steel skeleton
 - Telephone answering
 - Fm radio/cd function
 - Ozone sterilization -
 - Light unit
 - Whirlpool massage
 - Back massage
 - Foot massage

HP pump of whirlpool massage 1,5 pump

Hubble-bubble massage -

Type of glass

Thickness of glass in mm

Thickness of acrylic in mm 5

Net weight in kgs 64

Delivery weight in kgs 100

Delivery bulk in m³ 1,80

Min/max bulk of water in It 250 - 390

Jets of whirlpool massage 6 pieces

Jets of back massage

Jets of foot massage -

Air pressure in Mpa 0,2

Voltage AC in V 200 - 240

Frequency in Hz 50

Power in W 650 - 750

Diameter of PVC pipes in inch 1/2 - 1 - 1,5

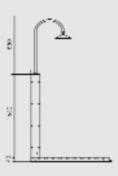


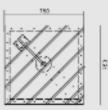


- Roof central shower •
- Hand-shower with holder
- Thickness of acrylic in mm 5
 - Attached mixer tap
 - Handy shelves
 - Net weight in kgs 6
 - Delivery weight in kgs 8,5
 - Delivery bulk in m³ 0,07
- Jets of whirlpool massage 4
 - Air pressure in Mpa 0,2
- Diameter of PVC pipes in inch 1/2 1 1,5

■ WS-503 (F73)

75 x 75 x 225 cm

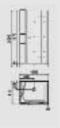




- Roof central shower
 - Foot-spout
- Waterproof wooden material
 - Attached mixer tap
 - Handy shelves
 - Net weight in kgs 20
 - Delivery weight in kgs 22
 - Delivery bulk in m³ 0,14
 - Non-slip base
 - Air pressure in Mpa 0,2
- Diameter of PVC pipes in inch 1/2 1 1,5







Drainage valve
Type of doors opening
Type of glass tempered
kness of glass in mm 8

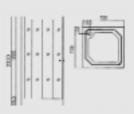
Thickness of glass in mm 8 Non-slip base •

Thickness of acrylic in mm 3
Type of wood waterproof

Net weight in kgs 76
Delivery weight in kgs 86

Delivery weight in kgs 60 Delivery bulk in m³ 0,38





Drainage valve •
Type of doors sliding

Type of glass tempered

Thickness of glass in mm 6

Non-slip base •

Thickness of acrylic in mm 5 Type of wood -

Net weight in kgs 76

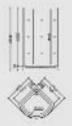
Delivery weight in kgs 86

Delivery bulk in m³ 0,38

Diameter of PVC pipes in inch 1/2 - 1 - 1,5

L-302 90 x 90 x 200 cm





Drainage valve

Type of doors sliding

Type of glass tempered

Thickness of glass in mm 6

Non-slip base •

Thickness of acrylic in mm 3

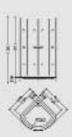
Type of wood -

Net weight in kgs 70
Delivery weight in kgs 76

Delivery bulk in m³ 0,39

■ L-303 80 x 80 x 200 cm





Drainage valve

Type of doors sliding

Type of glass tempered

Thickness of glass in mm 6

Non-slip base

Thickness of acrylic in mm 3

Type of wood

Net weight in kgs 69

Delivery weight in kgs 76

0,30 Delivery bulk in m³

MASSAGE DEVICES



JM-B7020

Basic characteristics:

- Simple mechanism that allows simple function of the product
- Palm massage
- Vibration
- Spot massage

Technical characteristics:

- voltage: 220V/50HZ
- power: 25w



JM-B5150

Basic characteristics:

- Double- pressure mechanism with two poles.
- · Adjustable speed.

Technical characteristics:

- voltage: 220V/50HZ
- power: 35w



JM-B1248

Basic characteristics:

- A brand new mechanism that allows massaging the whole leg.
- There are special parts providing stronger pressure, in order to offer a sense of relief.

Technical characteristics:

- voltage: 220V/50HZ
- power: 45w

JM-B1257.1

Basic characteristics:

- · Manual & automatically mechanism
- · Double palm massage
- 4 speeds
- Spinning forward & backwards
- Vibration
- 15-minutes programmed memory

Technical characteristics:

voltage: 220V/50HZ

Basic characteristics:

• power: 130w

• power: 60w

JM-B8006 black / beige • Back massage: cylindrical mechanism · Back massage: palm massage in vertical direction • Back massage: finger massage · Seat: vibrating mechanism • Legs' support: palm massage Technical characteristics: voltage: 220V/50HZ



